



Colour Chart

Standard Colour Range

Accent

Bright White (Gloss)	Lemon Yellow (Gloss)	Safety Yellow (Gloss)	Orange x15 (Gloss)	Anodic Bronze (Satin)
Signal Red (Gloss)	Flame Red (Gloss)	Mistletoe (Gloss)	Dark Violet (Gloss)	Deep Pool (Satin)
Blaze Blue (Gloss)	Pommel Blue(Gloss)	Space Blue (Gloss)	Navy (Gloss)	





Standard Colour Range

Traditional

Pearl White (Gloss)	White Satin (Satin)	White Birch (Gloss)	Surfmist (Satin)	Rivergum Beige (Gloss)		
Magnolia (Gloss)	Doeskin (Satin)	Dune (Satin)	Jasper (Satin)	Pale Eucalypt (Satin)		
Wedgewood (Satin)	Blue Ridge (Satin)	Grey Nurse (Gloss)	Oyster (Matt)	Anotec Silver Grey (Matt)		
APO Grey (Satin)	Wallaby (Satin)	Notre Dame (Gloss)	Monument (Satin)	Ironstone (Satin)		
Charcoal (Satin)	Black Satin (Satin)	Black Matt (Matt)				
Please Note: Some variations in colour may occur due to differences in screen resolution and therefore should be used as a guide only.						





Standard Colour Range

Precious® (Pearlescent Finish)









Citi Pearl (Matt)

Silver Kinetic Pearl (Satin) Gunmetal Kinetic Pearl (Satin)

Textura® (Fine Textured Finish)



Scylla® (Ripple Finish)



Please Note: Some variations in colour may occur due to differences in screen resolution and therefore should be used as a guide only.

Davell Products Pty Limited | FreeCall: 1800 069 105 | P: 02 9521 4333 | E: sales@davell.com.au | W: davell.com.au






Standard Colour Range

Hammer[®] (Two-Tone Ripple Finish)






Blue (Gloss)

Grey (Gloss)

Aztec[®] (Two-Tone Ripple Finish)



Silver (Gloss)





Davell Products Pty Limited ABN 30 278 820 595

Quality Steel Office Furniture and Storage Solutions

Premium Colour Range

* The following colours are available at an additional charge over Davell's Standard Colour Range.


* Minimum quantity of 10 lockers.

Intensity[®]

Fun, bright solid colours for a big impact delivered with advanced super durable polyester thermosetting powder.

Moonlight (Satin)	Lycra Strip (Gloss) IP	Leaf (Satin)	Reef (Gloss)	Coast (Satin)
Flame (Gloss)	Desert (Satin)			

Sablé[™] (Fine Textured Finish)



Sablé Core Ten mimics the textured, rustic and distinctive appearance of corten steel.

Core Ten

Clear Coat (Matt)



Products using Clear Coat will show blemishes and marks from production processes which are fully visible. Variations in material and components are normal and form part of the overall effect. The product has visible weld marks, witness marks (fold and scratch marks from the manufacturing process) and may have traces of rust which is part of the industrial aesthetic and does not affect the quality of the material or its function. Each product will vary and have its own unique characteristics. * Minimum quantities apply.

Clear Coat (Matt)